Name:	Date:	Per:

Pregnancy


What Do We Already Know and What Do We Want to Learn?

Use the card your teacher gives you. Keep it confidential and anonymous. Do not write your name on the card.

Side 1: List what you already know about how babies are made and the stages of human pregnancy.

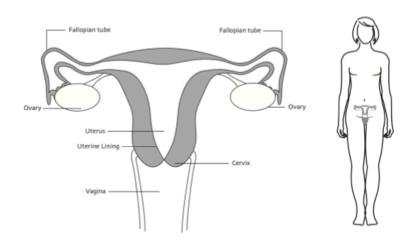
Side 2: Write any questions you have about how babies are made and the stages of human pregnancy.

Turn the card into your teacher.

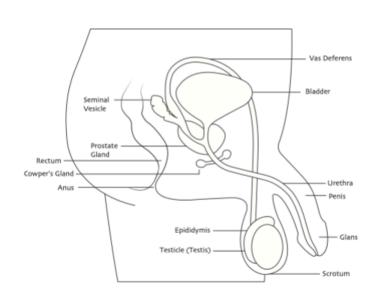


Essential Questions	Learning Intentions
 How does pregnancy happen? What are the stages of human pregnancy? 	 I can explain how pregnancy occurs as part of human reproduction. I can identify the stages of human pregnancy.

The Female Reproductive System



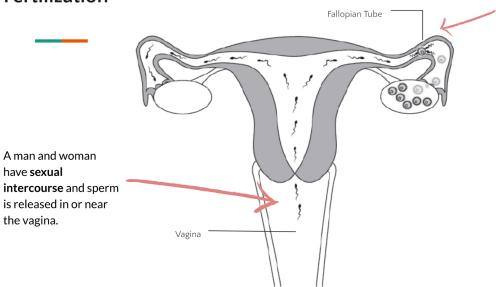
The Male Reproductive System



What do you know about how the reproductive system works?
Use the charts above to describe anything you know about how the reproductive systems work.

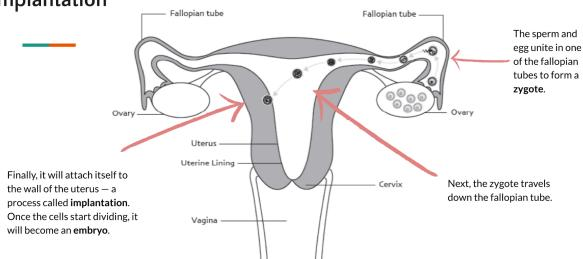
Know Your Terms: Pregnancy
Egg - A reproductive cells
Sperm - A reproductive cells
Fertilization - When a sperm and egg cells are
Zygote - The egg once it is
Embryo - The name for when the zygote starts dividing into
cells
Fallopian tube - the narrow tubes in a woman's abdomen that
carry the, and
where fertilization most often occurs.
Uterus - a pear-shaped organ in the reproductive
system, and where a fertilized egg during
pregnancy.

Fertilization



Then an egg from a female and a sperm from a male join together in the fallopian tube

Implantation



How does pregnancy happen?		
Answer this question using the charts in your workbook and what you learned in the video		

Know Your Terms: Stages of Pregnancy
Fetus - The name of the baby during
Prenatal - The time pregnancy and birth
Full term - The of week 39 to the of week 40
of pregnancy. A baby born during this time is full term.
Premature - When a baby is born week 37 of pregnancy
Labor - When a pregnant woman's body is contracting, pushing, and
her baby.
Vaginal Birth - When the baby is born through the vagina.
Cesarean Birth - When the baby is delivered through a
cut in the and uterus (also called a 'C-section').

















At 12 weeks: the size of a lime

First Trimester

- The rapidly dividing cells are in the process of forming the various body systems, including the digestive system.
- Brain and spinal cord begins to grow.
- The heart is beating and developing.
- The eyes, mouth, and tongue are forming.
- Teeth are budding inside the gums. The fetus moves around but the mother can not feel the movements yet.
- Fingernails and toenails are starting to grow.

Some effects on the mother:

- The first thing she might notice is that her period does not arrive, or she may have other signs like feeling sick, tired, and tenderness in her breasts.
- During this trimester, she usually doesn't appear visibly pregnant.

months 14 to 17 weeks











Second Trimester

- The brain develops a lot.
- The fetus grows eyelashes and eyebrows, can open the eyes, and looks more like a human baby.
- The fetus' ability to hear develops around week 18.

Some effects on the mother:

- Around week 16 to 20, she will start visibly appearing pregnant.
- Develops backaches as her womb gets heavier.
- Headaches and stomachaches are common.
- Breasts may start to leak a little pre-milk.

At 26 weeks: the size of a cauliflower



At 30 weeks: the size of a cabbage



months











At 40 weeks: the size of a small pumpkin

Third Trimester

- The fetus has a chance of survival if born after the 24th week. Most babies born before this time cannot live because their lungs and other vital organs are not developed enough.
- The fetus spends most of its time asleep.
 Its movements are strong and coordinated.
- The fetus can hear and is growing quickly as it gets ready to be born, nearly ½ pound per week.
- Its lungs are growing fast, and it is facing down as it's getting ready to be born.

Some effects on the mother:

- Leg cramps
- Difficulty sleeping
- Tightening in the uterus as her body practices for labor

The Process of Giving Birth		
The process when the woman is referred to as		
•		
Labor can last for a couple of or a couple of		
Most babies are out of the woman's		
If the baby cannot come out that way for medical reasons, doctors		
will bring the baby out by performing ancalled a		
Cesarean section or a, where they cut through the		
woman's abdomen into the uterus.		

How to find out if you are pregnant, and how to stay healthy

If sexually active, the following signs can indicate a pregnancy:

- Missing a period
- Breast tenderness
- Nausea and sickness, especially in the morning
- Tiredness

To know for sure, a woman can take a pregnancy test bought at the pharmacist or drug store or she can do a test at the doctor's office.

If you need resources or support for your sexual health...

- Talk to a parent/guardian or other trusted adult
- Call 2-1-1
- Visit 211sandiego.org

<u>0</u>	CA	JON	VA	LL	ΕY
	UNION	SCHOOL	DISTRICT		

Exit Slip		
Write 3 new things you learned in this lesson.		
Write 2 questions you still have about pregnancy.		
Write 1 wish you have for a safe and healthy future.		

At Home Connection

With a parent/guardian or other trusted adult:

- Option 1: Share your exit slip as a way to begin a conversation.
- Option 2: Ask them about the story of your birth.
- Option 3: Research the financial costs associated with raising a child in the United States.

If you need resources or support for your sexual health...

- Talk to a parent/guardian or other trusted adult
- Call 2-1-1
- Visit <u>211sandiego.org</u>